469 - Lansing

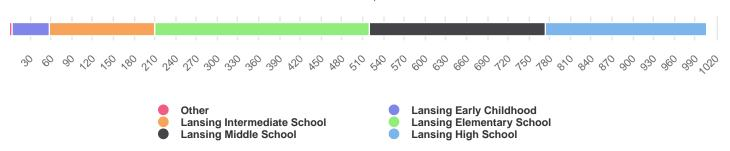
Family Engagement Survey

This 15-item survey asked parents to rate their child's school and its staff on a variety of items related to family engagement and community involvement. Parents rated items on a scale from 1 (Strongly Disagree) to 5 (Strongly Agree). The following graph provides the overall average score and the average scores in the categories Welcoming Environment, Supporting Student Learning, Effective Communication, Sharing Power and Advocacy, and Community Involvement.

Number of Responses: 1007

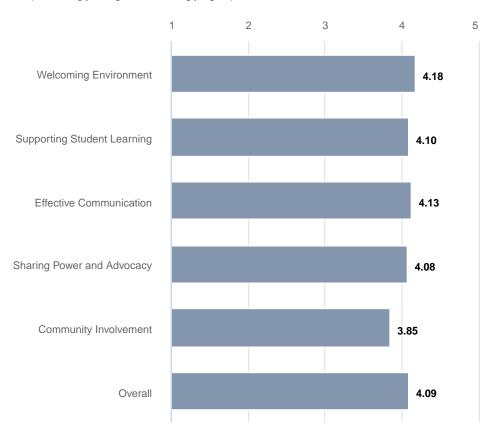
Participation by School - 2021-03-02

1007 responses



Average Ratings by Category

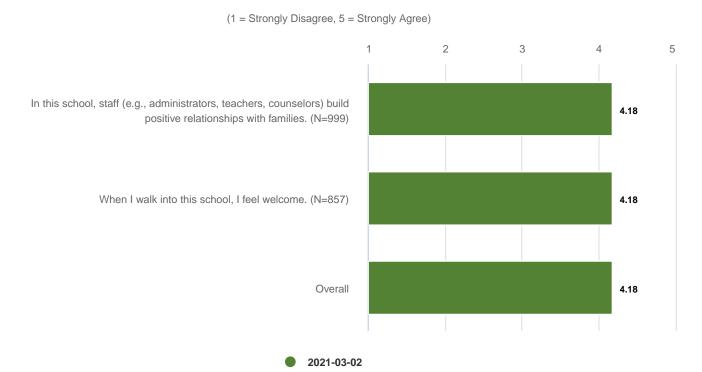
(1 = Strongly Disagree, 5 = Strongly Agree)



2021-03-02

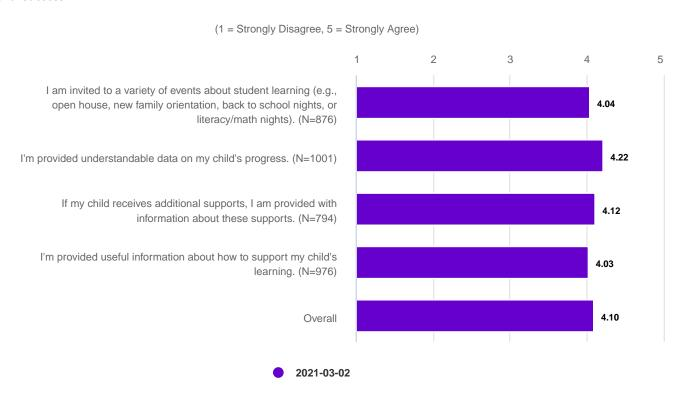
Welcoming Environment

Two survey items addressed whether parents felt their child's school was welcoming and whether staff at that school worked to build positive relationships with them.



Supporting Student Learning

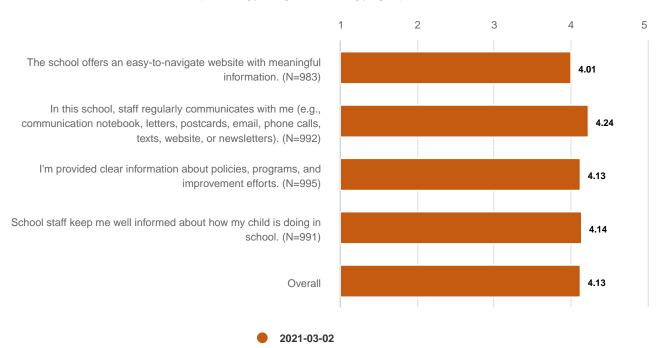
Four survey items addressed whether parents felt like staff at their child's school collaborated with them to support their child's educational success.



Effective Communication

Four survey items addressed whether parents felt like staff at their child's school communicated effectively with them concerning information about the school and about their child's education.

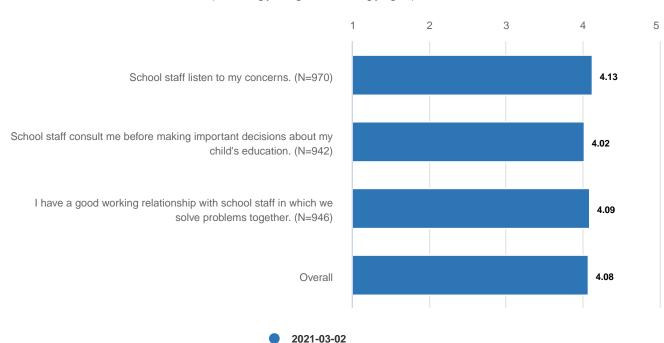
(1 = Strongly Disagree, 5 = Strongly Agree)



Sharing Power and Advocacy

Three survey items addressed whether parents felt like staff at their child's school shared power, allowing teachers and parents to partner in their child's education.

(1 = Strongly Disagree, 5 = Strongly Agree)



Community Involvement

Two survey items addressed whether parents felt that their child's school was involved in their community and proactive in informing parents about available community resources.

(1 = Strongly Disagree, 5 = Strongly Agree)

